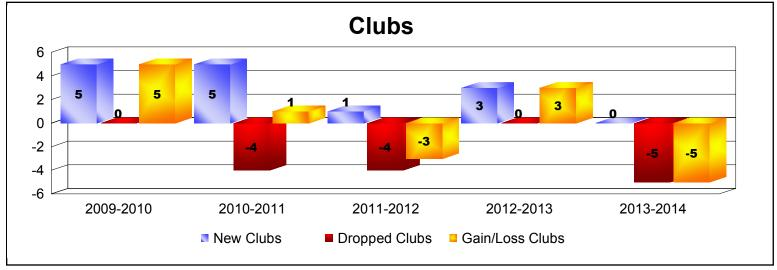
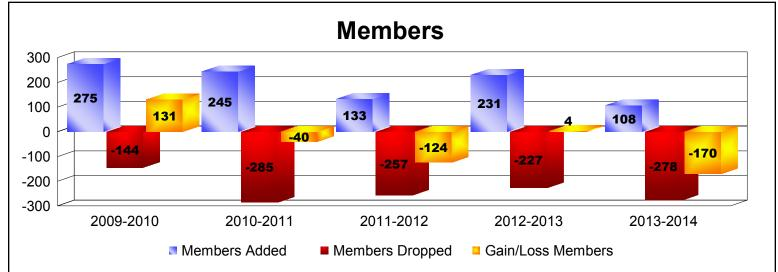
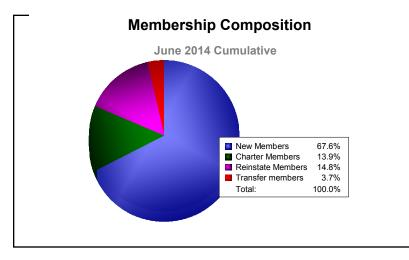
District 126

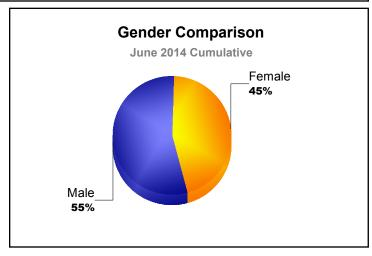
As of June 2014 Cumulative

Year	New Clubs	Dropped Clubs	Gain/ Loss Clubs	New Members	Charter Members	Reinstate Members	Transfer Members	Total Member Added	Total Members Dropped	Gain/ Loss Members
2009-2010	5	0	5	136	129	8	2	275	-144	131
2010-2011	5	-4	1	115	115	7	8	245	-285	-40
2011-2012	1	-4	-3	70	27	35	1	133	-257	-124
2012-2013	3	0	3	137	88	4	2	231	-227	4
2013-2014	0	-5	-5	73	15	16	4	108	-278	-170
Average	3	-3	0	106	75	14	3	198	-238	-40









MBR0065 Page 1 of 1 9/2/2014 12:29:57PM